



SLR-56 Series

Features

·Viewing angle 2 θ 1/2 : 40°











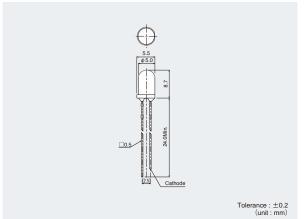
Specifications

Viewing angle 2 θ 1/2 / 40°: Standard

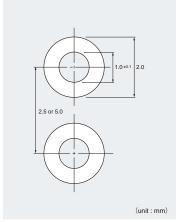
viewing angle 20 1/27 10 :	Otariaara																		
				Abso	lute Maxim	um Rating	Electrical and Optical Characteristics (Ta=25°C)												
Part No.	Chip	Emitting Color	Power			Reverse	_Operating	_ Storage	Forward Voltage VF Reverse Current IR Dominant Wavelength Luminous Intensity										
	Structure		Dissipation PD(mW)	Current IF(mA)	Current IFP(mA)	Voltage VR(V)	Temperature Topr(°C)	Temperature Tstg(°C)	Typ.(V)	IF(mA)	Max. (μ A)	VR(V)	λ D Typ.(nm)	IF(mA)	Min. (mcd)	Typ. (mcd)	IF(mA)		
SLR-56VC		Red							,				630						
SLR-56DC	GaAsP on GaP	Orange	60	20									605		9	25			
SLR-56YC		Yellow							2.1				587						
SLR-56MC	GaP	Yellowish Green	75	25	60*	3	-25 to +85	-30 to +100	2.1	10	10	3	572	10	14	40	10		
SLR-56VR		Red			*00	3	-25 10 +65	-30 10 +100	,	10	10	3	630	10	3.6	10	10		
SLR-56DU	GaAsP on GaP	Orange	60	20									605		3.0	10			
SLR-56YY		Yellow							2.1				587		5.6	16			
SLR-56MG	GaP	Yellowish Green	75	25					4.1				572		5.6	16			

*:Duty1/5, 200Hz

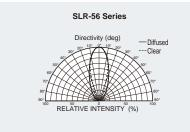
Dimensions



Recommended Solder Pattern

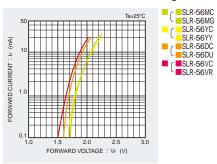


Viewing Angle

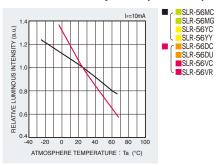


Electrical Characteristics Curves

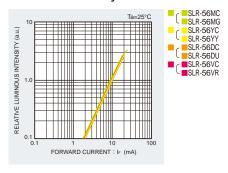
Forward Current-Forward Voltage



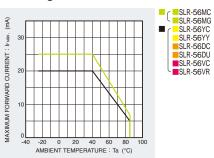
Luminous Intensity-Atmosphere Temperature



Luminous Intensity-Forward Current



Derating



Rank Reference of Brightness

Red (V)

	(Ta=25 C, IF=10															10mA)		
	Viewing	Brightness Rank	Е	F	G	Н	J	K	L	М	N	Р	Q	R	S	Т	U	V
	angle (2θ1/2)	Brightness (mcd)										25 to 40					250 to 400	
φ5	40°	Transparent Colored									*SLR	-56VC						
Circular type	40	Diffused Colored							*SLR	-56VR								

Orange (D)

(Ta=25°C, IF=10mA)

	Viewing	Brightness Rank	Е	F	G	Н	J	K	L	М	N	Р	Q	R	S	Т	U	V
	angle (2θ1/2)	Brightness (mcd)	0.40 to 0.63				2.5 to 4.0	4.0 to 6.3							100 to 160	160 to 250		
φ5	40°	Transparent Colored									*SLR	-56DC						
Circular type	40	Diffused Colored							*SLR	-56DU								

Yellow (Y)

(Ta=25°C, IF=10mA)

																	-,	,
	Viewing	Brightness Rank	Е	F	G	Н	J	K	L	М	N	Р	Q	R	S	Т	U	V
	angle (281/2)	Brightness (mcd)	0.40 to 0.63	0.63 to 1.0			2.5 to 4.0	4.0 to 6.3						63 to 100		160 to 250	250 to 400	
	(20172)			1.0	1.0	2.0	4.0	0.0	10	10				100	100	200	700	000
φ5	40°	Transparent Colored									~SLR	-56YC						
Circular type	40	Diffused Colored								*SLR	-56YY							

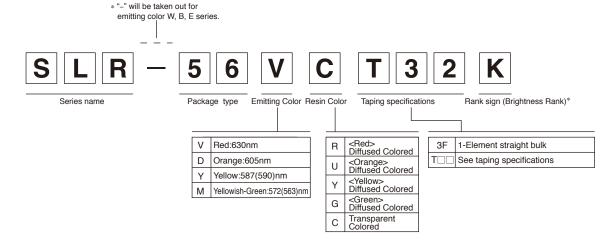
Green (M)

(Ta=25°C, IF=10mA)

	Viewing	Brightness Rank	Е	F	G	Н	J	K	L	М	N	Р	Q	R	S	Т	U	V
	angle	Brightness (mcd)	0.40 to 0.63	0.63 to	1.0 to	1.6 to	2.5 to 4.0	4.0 to 6.3	6.3 to 10	10 to 16	16 to	25 to 40	40 to 63	63 to 100	100 to 160	160 to 250	250 to 400	400 to 630
	(201/2)	Resin Color	0.03	1.0	1.6	2.5	4.0	0.3	10	10	25	40	03	100	100	250	400	030
φ5	40°	Transparent Colored										*SLR-	56MC					
Circular type	40	Diffused Colored								*SLR-	56MG							

 $m st\!Brightness$ on specification sheet include tolerance of within \pm 10%.

Part No. Construction



- * Concerning the Brightness rank
- Please refer to the rank chart above for luminous intensity classification.
- Part name is individual for each rank.
- When shipped as sample, the part name will be a representative part name.

 General products are free of ranks. Please contact sales if rank appointment is needed.

Packing Specification

ROHM LED products are being shipped with desiccant (silica gel) concluded in moisture-proof bags.

Pasting the moisture sensitive label on the outer surface of the moisture-proof bags or enclosing the humidity indication card inside the bag is available upon request. Please contact the nearest sales office or distributer if necessary.

Notes

No copying or reproduction of this document, in part or in whole, is permitted without the consent of ROHM Co.,Ltd.

The content specified herein is subject to change for improvement without notice.

The content specified herein is for the purpose of introducing ROHM's products (hereinafter "Products"). If you wish to use any such Product, please be sure to refer to the specifications, which can be obtained from ROHM upon request.

Examples of application circuits, circuit constants and any other information contained herein illustrate the standard usage and operations of the Products. The peripheral conditions must be taken into account when designing circuits for mass production.

Great care was taken in ensuring the accuracy of the information specified in this document. However, should you incur any damage arising from any inaccuracy or misprint of such information, ROHM shall bear no responsibility for such damage.

The technical information specified herein is intended only to show the typical functions of and examples of application circuits for the Products. ROHM does not grant you, explicitly or implicitly, any license to use or exercise intellectual property or other rights held by ROHM and other parties. ROHM shall bear no responsibility whatsoever for any dispute arising from the use of such technical information.

The Products specified in this document are intended to be used with general-use electronic equipment or devices (such as audio visual equipment, office-automation equipment, communication devices, electronic appliances and amusement devices).

The Products specified in this document are not designed to be radiation tolerant.

While ROHM always makes efforts to enhance the quality and reliability of its Products, a Product may fail or malfunction for a variety of reasons.

Please be sure to implement in your equipment using the Products safety measures to guard against the possibility of physical injury, fire or any other damage caused in the event of the failure of any Product, such as derating, redundancy, fire control and fail-safe designs. ROHM shall bear no responsibility whatsoever for your use of any Product outside of the prescribed scope or not in accordance with the instruction manual.

The Products are not designed or manufactured to be used with any equipment, device or system which requires an extremely high level of reliability the failure or malfunction of which may result in a direct threat to human life or create a risk of human injury (such as a medical instrument, transportation equipment, aerospace machinery, nuclear-reactor controller, fuel-controller or other safety device). ROHM shall bear no responsibility in any way for use of any of the Products for the above special purposes. If a Product is intended to be used for any such special purpose, please contact a ROHM sales representative before purchasing.

If you intend to export or ship overseas any Product or technology specified herein that may be controlled under the Foreign Exchange and the Foreign Trade Law, you will be required to obtain a license or permit under the Law.



Thank you for your accessing to ROHM product informations. More detail product informations and catalogs are available, please contact us.

ROHM Customer Support System

http://www.rohm.com/contact/